# ALLERGY ALERT TEST

After your Professional Consultation you may need to carry out an Allergy Alert Test 48 hours prior to proceeding with a color service.



MIX 5 GRAMS COLOR WITH
5 GRAMS DEVELOPER.







3
LEAVE THE COLOR UNCOVERED
FOR 45 MINUTES. THEN RINSE
THE AREA WITH LUKEWARM
WATER AND PAT DRY WITH A
CLEAN TOWEL.

ASK THE CLIENT TO EITHER
COME BACK TO THE SALON
AFTER 48 HOURS OR CALL YOU
TO INFORM YOU OF THE RESULT.





# — **GET INTO** — FASHION FORWARD COLOR


Did you know that 2 more demi-permanent color services per week can increase your revenue by 6%?


COLOR TOUCH enables you and your clients to get into fashion forward color. Experience the shine and vibrancy of a permanent color with the low-commitment of a demi-permanent color.

- Ammonia free\* and infused with Keratin.
- High shine for stunning high fashion results.
- Low maintenance & quick changes: it only takes from 5-20 min to get the look.

40% of younger clients would consider trying low-commitment color.

50% of clients aged 18-34 want to have fun and experiment with their hair.







JAYSON GRAY I ALWAYS GO FOR
COLOR TOUCH: IT GIVES
ME UNLIMITED CREATIVE
POSSIBILITIES.

JAYSON GRAY,

INTERNATIONAL CREATIVE DIRECTOR, TONI & GUY

# SHE CAN ROCK A SOFTER OMBRE

Soft Ombre allows clients to enjoy a gentle touch of the sun all year round: For the girl who doesn't mind being mistaken for a sunkissed celebrity now and then.





#### WHY NOT TRY?

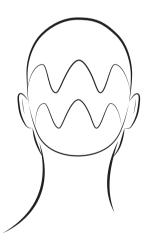
OPTION	BASE	SUNLIGHTS	GLOSS OVER BLONDOR FREELIGHTS OR EXISTING H/L			
Sunshine lights*	Dark Golden Blonde COLOR TOUCH 6/7 + 5/73 + 1 inch 0/34 + COLOR TOUCH Emulsion 4% 20 min	/3	COLOR TOUCH 9/03 + 8/0 (3:1) COLOR TOUCH Emulsion 1.9% 20 min			
Natural lights	COLOR TOUCH 6/35 + 5/0 + COLOR TOUCH Emulsion 1.9% 20 min	/07	COLOR TOUCH 8/71 + 8/0 (1:1) COLOR TOUCH Emulsion 1.9% 10-20 min			
*on existing highlighted hair	COLOR TOUCH 7/75 + 8/71 + COLOR TOUCH Emulsion 4% 20 min	/00 + /3	COLOR TOUCH 9/03 + 10/6 (1:1) COLOR TOUCH Emulsion 1.9% 15 min			



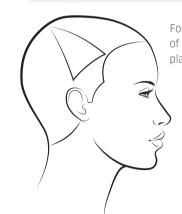
# SHE CAN TEASE WITH A HIDDEN TWIST

Hidden Twist allows clients to enjoy the best of both worlds: She can show her sweet side then tease her true colors with a toss of her locks. That's versatility!

[Beautifully fades within 24 washes.]



Create bold perimiters by dialing it up with zig zag panels.



For a real hidden twist of color use triangle placements at the side.

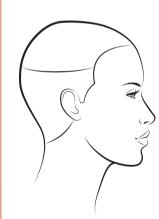
NAME	DIAL IT DOWN PRELIGHTEN 1-2 LEVELS	NAME	DIAL IT UP PRE LIGHTEN 3-7 LEVELS
COOL ROSE	COLOR TOUCH 9/16 + 0/68 (20:1) + COLOR TOUCH Emulsion 1.9%	SCREAMING PINK	COLOR TOUCH Relights /86 + /56 (5:1) + COLOR TOUCH Emulsion 1.9%
TANGERINE DREAM	COLOR TOUCH 10/0 + 0/43 (10:1) + COLOR TOUCH Emulsion 1.9%	ROYAL VIOLET	COLOR TOUCH Relights /06 + /56 (2:1) + COLOR TOUCH Emulsion 1.9%
VIOLET DAWN	COLOR TOUCH 10/6 + 0/68 (30:1) + COLOR TOUCH Emulsion 1.9%	ORANGE SNAP	COLOR TOUCH Relights /34 + /06 (2:1) + COLOR TOUCH Emulsion 1.9%



# SHE'LL LOVE MATTE RED WITH ALL OF HER HEART

Matte Red is the new red. It doesn't shout or scream, it softly seduces. She will be adored: wear it, love it, own it.

[Red beautifully fades within 24 washes.]



**Tip 1:** Why not try a deeper red throughout the underneath.



**Tip 2:** Why not try to use a deeper red and blend into a lighter red on the mid-lengths and ends to create a shadowy root.

THERE IS A MATTE RED FOR EVERY CLIENT	RED BASE	INSTAMAT!C GLOSS FOR 5 MINUTES
MATTE RED	Level 6 COLOR TOUCH 66/45 + 0/56 (10:1) + COLOR TOUCH Emulsion 4% 20 min	SMOKEY AMETHYST
MATTE COPPER RED	COLOR TOUCH 7/4 + 8/43 (1:1) + COLOR TOUCH Emulsion 4% 20 min	PINK DREAM
MATTE COOL RED	COLOR TOUCH 55/65 + COLOR TOUCH Emulsion 4% 20 min	OCEAN STORM



## CREATE INSTANT SHINE APPEAL

Crystal Gloss is a quick and easy add-on service that gives client's hair luxurious crystal shine. Just the thing to add sparkle to a last minute date.

Suitable for all clients and all starting tone levels to boost shine in no time – perfect for non-color clients just before doing the cut to refresh shine between colorations or to gloss the hair as a final step directly after a painting/highlighting service.

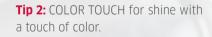
[Fades beautifully.]

#### 2 ways to achieve the long-lasting shine:

**Tip 1:** COLOR TOUCH Relights for translucent, clear shine and shine with a hint of color. Relights shades that are best suited are: /00, /03, /06, /18, /74, /34, /43, /44, /47, /56, /57

Mix 1 part COLOR TOUCH Relights with 3 parts COLOR TOUCH; 1.9% Emulsion

Develop for 5 minutes and rinse thoroughly.




#### SHADE RECOMMENDATION

for the best shine results, use all shades tone depth 4 and lighter.\*

1 part COLOR TOUCH shade with 1 part COLOR TOUCH 1.9% Emulsion, and 1 part conditioner.

Develop for 5 minutes and rinse thoroughly.

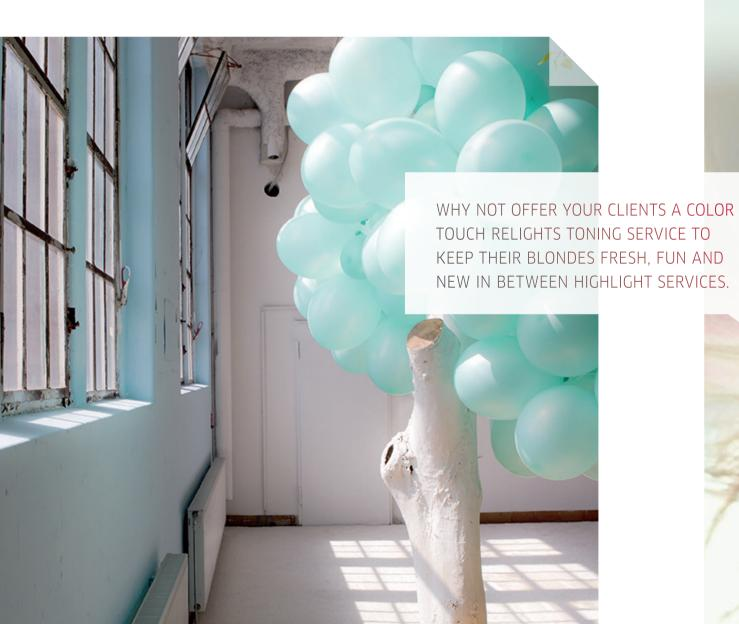
\*[Except shade directions: /0, /1, /71, /8, /81, /89, /98]



# NEED TO PERK UP HER HIGHLIGHTS?

COLOR TOUCH Relights gives clients a refresh to their highlights and the spring back in their step. Because faded highlights are a fashion no-go.

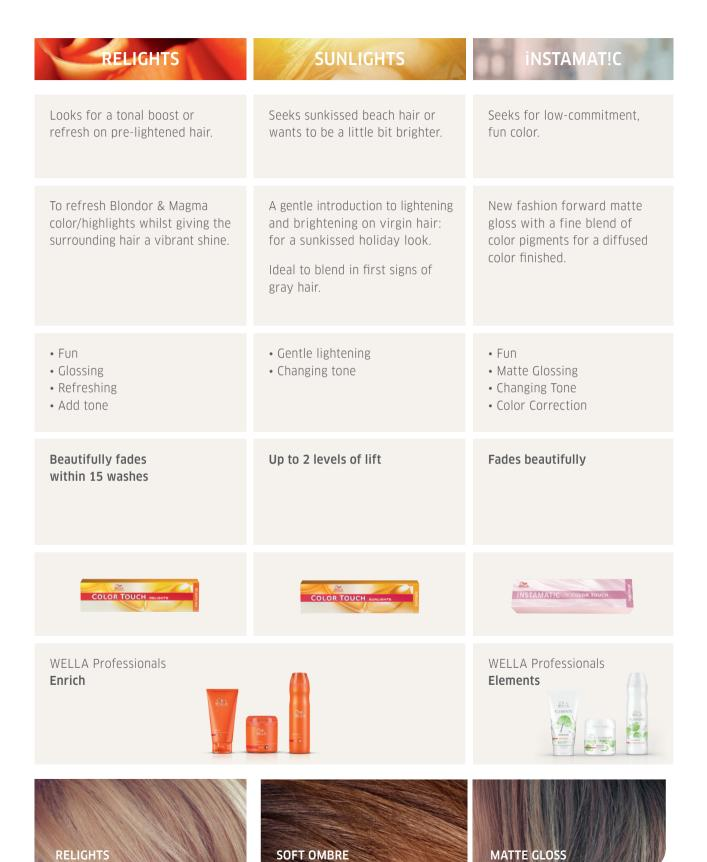
The Smart Selective Formula in COLOR TOUCH Relights only acts on the highlighted or pre-lightened hair and guarantees brilliant shading or refreshing of blonde and other fashion highlights, while the surrounding hair gets a vibrant shine.





## DEMI-PERMANENT COLOR CHOICES

	COLOR TOUCH	SPECIAL MIX	PLUS
WHO	Seeks for vibrant, rich, gentle color.	Asks for more edgy, creative results.	Needs more gray coverage, but looks for gentleness.
WHAT	Low-commitment, flexible ammonia free multifaceted hair color for clients that like to change their hair tone more regularly.	Tonal intensity, creative mixing or vibrant color results.	Up to 70% gray coverage.
LOVED FOR	<ul><li>Fun</li><li>Creativity</li><li>Enhancing</li><li>Add depth &amp; tone</li></ul>	<ul><li>Fun</li><li>Creativity</li><li>Enhancing</li><li>Add tone</li></ul>	<ul><li> Gray Coverage</li><li> Add depth and tone</li><li> Color Correction</li></ul>
COMMITMENT	Beautifully fades within 24 washes	Beautifully fades within 24 washes	Beautifully fades within 24 washes
SHADES	COLOR TOUCH	COLOR TOUCH SPECIAL HIX	COLOR TOUCH PUS
CARE	WELLA Professionals Brilliance		
SERVICES	MATTE RED	HIDDEN TWIST	CRYSTAL GLOSS



# THE TECHNOLOGY BEHIND COLOR TOUCH





# COLOR TOUCH Light<sup>2</sup> Color complex is a powerful combination of:

- Light-reflecting color molecules that evenly penetrate into the hair to create high shine.
- Natural wax and a caring, ammonia free\* formulation, infused with Keratin, for gentle color service.

That allows for fashionable fast changes resulting in multi-dimensional vibrant color and high fashion shine.

\*COLOR TOUCH, COLOR TOUCH Sunlights (except Sunlight/0) and COLOR TOUCH Relights.



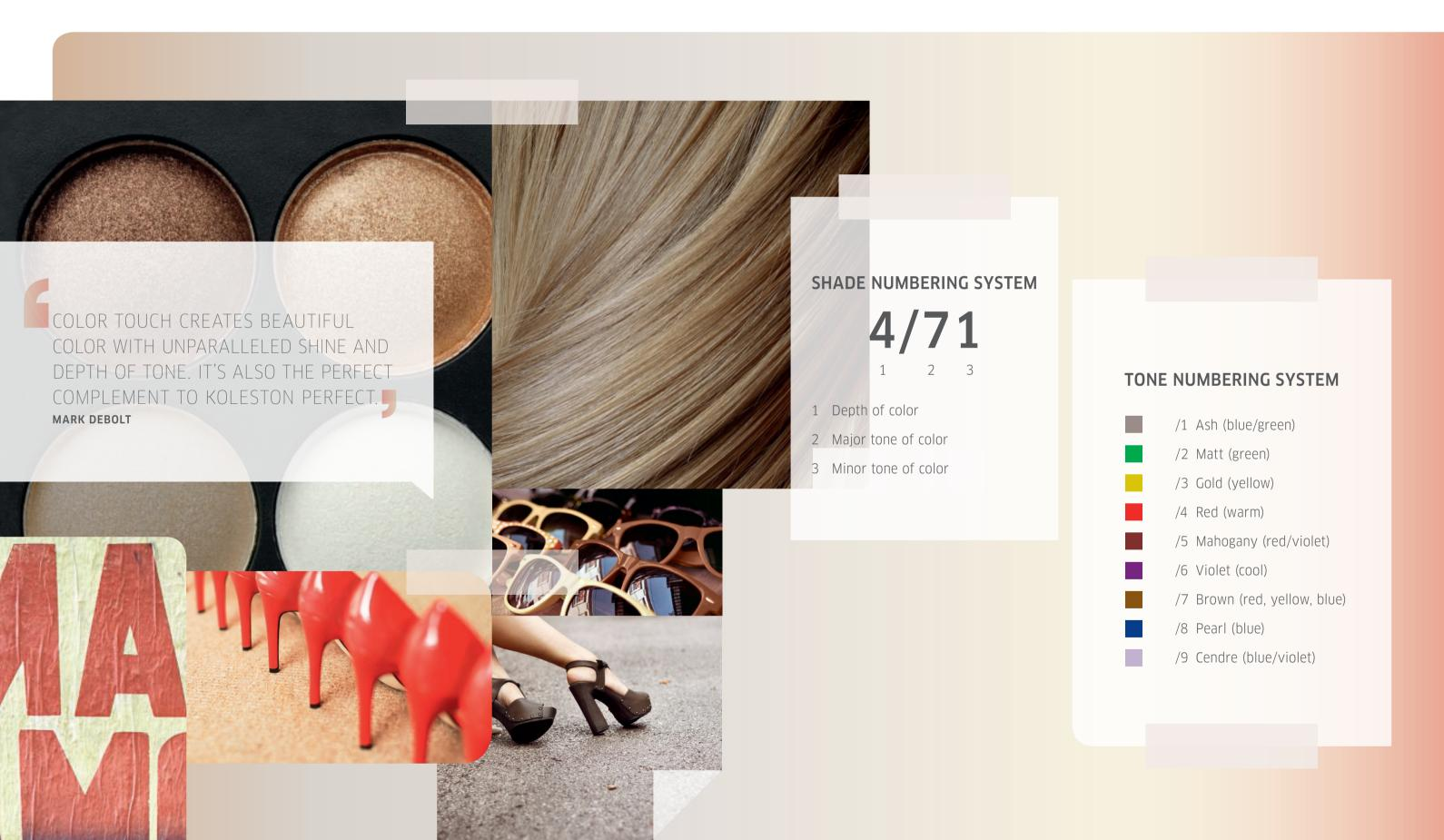


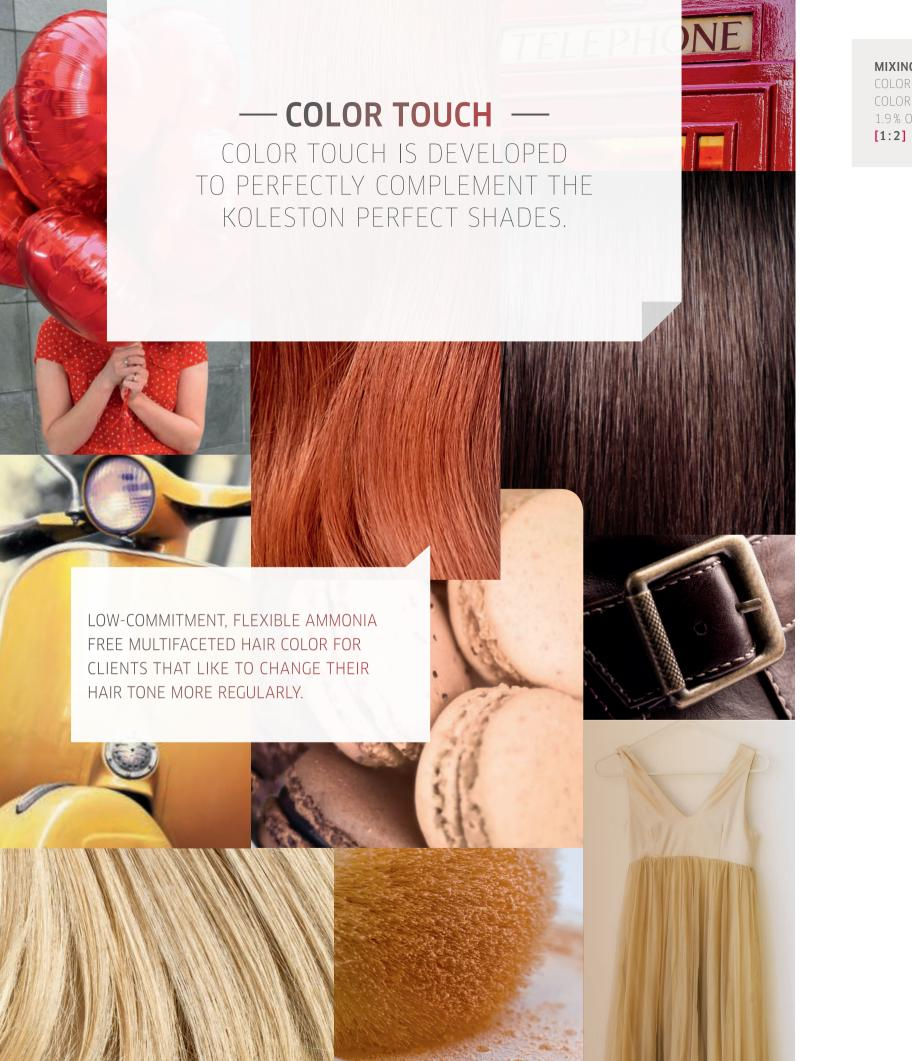
Light-reflecting color molecules



Natural Waxes. Infused with Keratin.

# WORKING WITH COLOR TOUCH





#### MIXING RATIO IS

COLOR TOUCH +
COLOR TOUCH EMULSION
1.9% OR 4%

# PURE NATURALS 3 10/01 10/0 9/03 9/01 9/0 8/03 8/0



## RICH NATURALS



## DEEP BROWNS




## VIBRANT **REDS**



#### OI IIS

33/06 44/05 44/06 44/07 55/03 55/04 55/05 55/06 55/07

SPECIAL MIX



1 PART - SPECIAL MIX
COLOR TOUCH

2 PARTS — COLOR TOUCH EMULSION 1.9% OR 4%

#### TONAL INTENSITY:

CREATIVE MIXING OR VIBRANT COLOR RESULT

#### ADD INTENSITY OF TONE TO ANY COLOR TOUCH SHADE

Depending on the desired intensity, mix e.g. 20 g COLOR TOUCH shade + 10 g Special Mix tone + 60 g COLOR TOUCH Emulsion.

#### **REDUCE TONE INTENSITY**

Mix clear tone 0/00 to reduce color intensity – for example, 20 g COLOR TOUCH shade + 10 g clear tone 0/00 + 60 g COLOR TOUCH Emulsion.

#### TO EMPHASIZE INDIVIDUAL SELECTIONS OF THE HAIR

Mix Special Mix with COLOR TOUCH Emulsion in ratio 1:2.

MORE COVERAGE THAN COLOR TOUCH
TO HELP COVER THOSE MORE STUBBORN
GRAY HAIRS: FOR CLIENTS NOT YET READY
TO HAVE PERMANENT HAIR COLOR.



## SUNLIGHTS






#### SHADE


SUNKISSED

HERE YOU WILL FIND THE POSSIBLE RESULTS, BASED ON THE NATURAL HAIR COLOR AND THE SHADE YOU SELECT.

A GENTLE INTRODUCTION TO LIGHTENING AND BRIGHTENING ON VIRGIN HAIR: FOR A SUNKISSED HOLIDAY LOOK. IDEAL TO BLEND IN FIRST SIGNS OF GRAY HAIR.



RELIGHTS **RED** 







ENHANCE

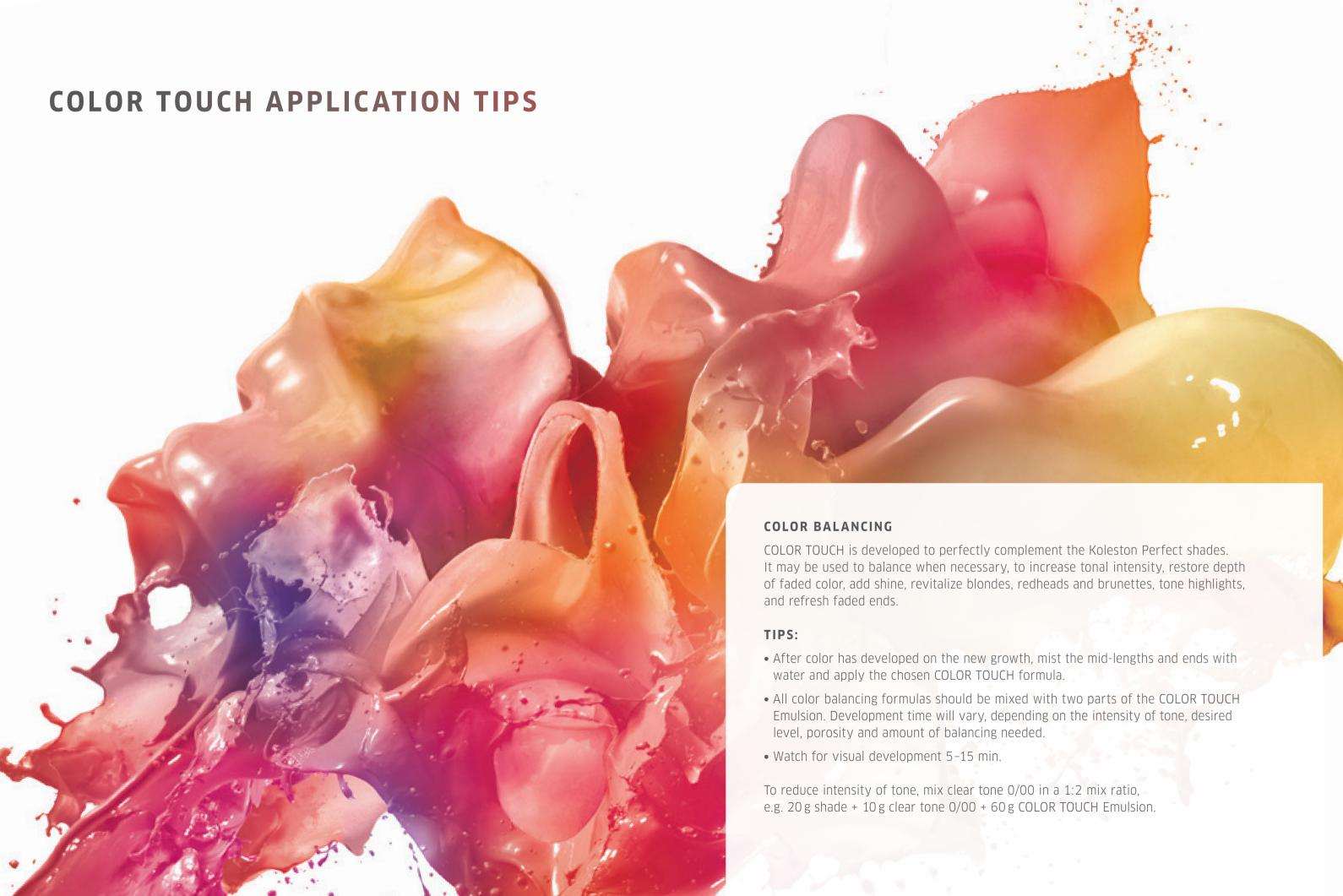


RELIGHTS

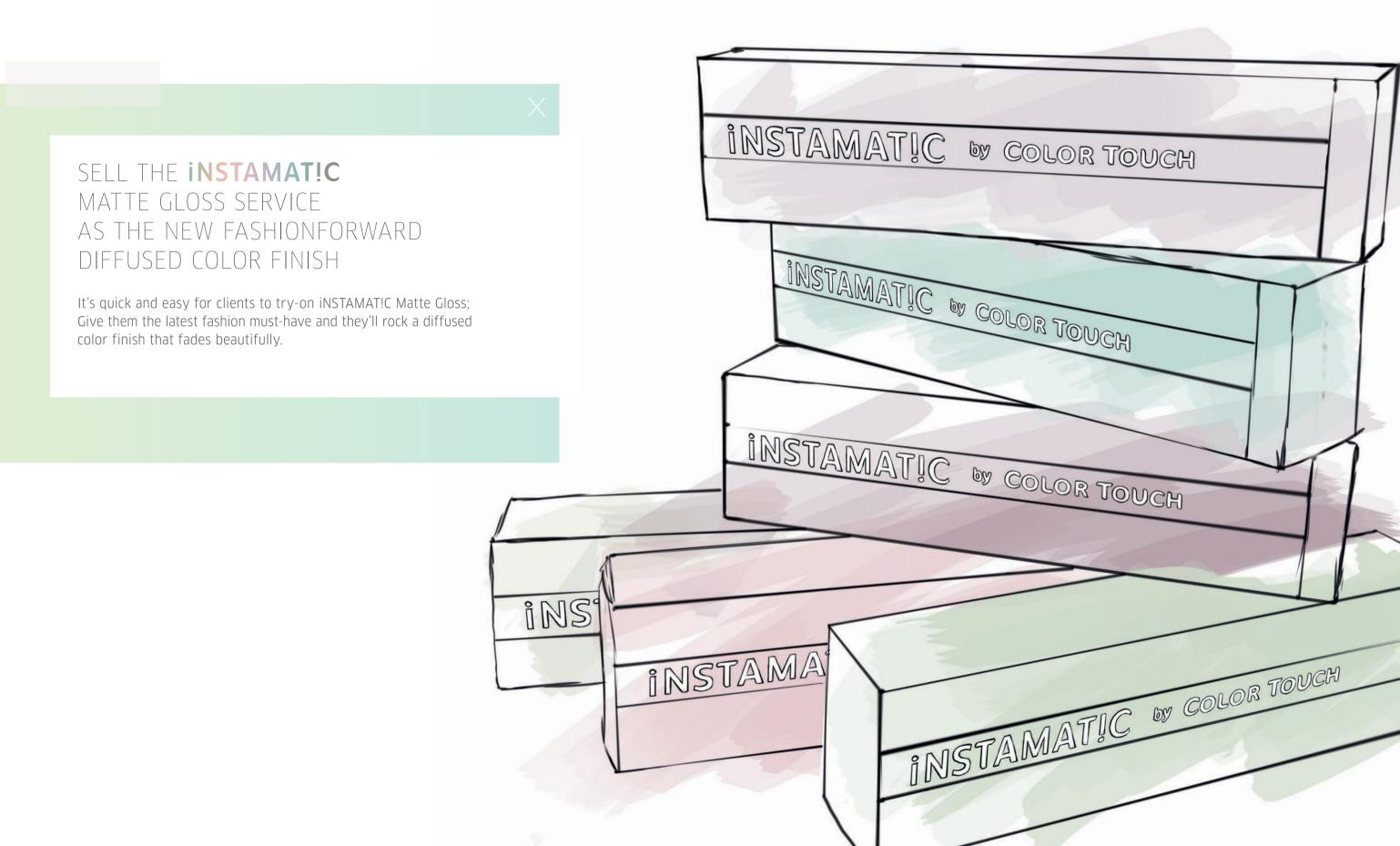



TO REFRESH BLONDOR & MAGMA COLOR/HIGHLIGHTS WHILST GIVING THE SURROUNDING HAIR A VIBRANT SHINE.





## NEW **INSTAMAT!C SHADES**





# MATTE GLOSS SERVICE FOR A DIFFUSED COLOR FINISH

#### **HOW INSTAMAT!C WORKS**

COLOR TOUCH iNSTAMAT!C technology is formulated with a fine blend of color molecules that are diffused gradually into the hair cuticles. Result is a temporary, delicate matte gloss, muted shine, on-trend finish.





Clear Dust adds a clear matte gloss finish.

# **INSTAMAT!C MIXING AND APPLICATION**

Matte Gloss for a diffused color finish that is different depending on the hair color it's applied on: just like a color filter on hair.

Developers - COLOR TOUCH Emulsion **1.9% or 4%.** From **5-20 min** depending on desired intensity.

Mix 1:1 with COLOR TOUCH Emulsion 1.9% or 4% apply on dry hair, develop for 5-20 min depending on desired intensity.

- When developing time is completed, add some lukewarm water and gently emulsify. Rinse thoroughly with water.
- Wash hair once with Wella Professionals Brilliance or Elements Shampoo.
- To neutralize oxidation residues and stabilize color, we recommend Wella Professionals Color Post Treatment.

[Application on dry hair increases intensity, application on damp hair produces a very soft result.]





# **RESULTS ON THE HAIR**





CLEAR DUST

Intermixable with all iNSTAMAT!C shades.

## **INSTAMAT!C TIPS & TRICKS**

#### 1. SOFTER LOOK

For an even softer diffused color finish, use clear dust to reduce intensity of the color. When the application is complete, develop for up to 20 min.

#### 2. LONGER DEVELOPMENT TIME NEEDED

To use iNSTAMAT!C for more creative techniques, add CLEAR DUST to prolong the development time. Maximum development time 20 min.

#### 3. PERSONALIZED RESULT

Create personalized filtered finishes on any hair. Create new effects by using iNSTAMAT!C on top of highlights or the client's usual Color i.e. Matte Red COLOR TOUCH 77/45 with a Smokey Amethyst diffused color finish.

# 4. DESIGNED TO WORK WITH COLOR.ID TO INCREASE YOUR CREATIVITY

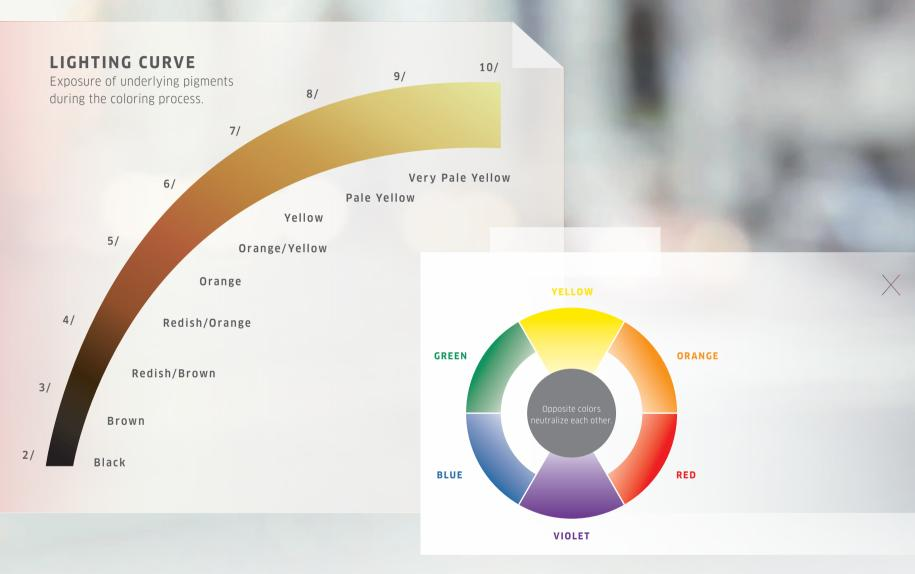
iNSTAMAT!C + COLOR TOUCH Emulsion 1.9% or 4% + Color.id [i.e. 10:10:1].

Please ensure the scalp is dry.



# INSTAMATIC IS ALSO GREAT FOR COLOR CORRECTION

Understanding the lightening curve and the color wheel will help you to choose the right complementary colors for your clients color correction.



If you need to neutralize the underlying exposed pigments: decide if it is too red, orange or yellow, then just choose the complementary color that is opposite on the color wheel.





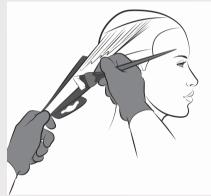
# TODAY'S A PINK AFFAIR! TOMORROW, WHO KNOWS?

The Matte Gloss service transforms everyday blondes to a non-commitment diffused color finish: your clients need never be married to just one look.

[Fades beautifully.]

#### HOW TO







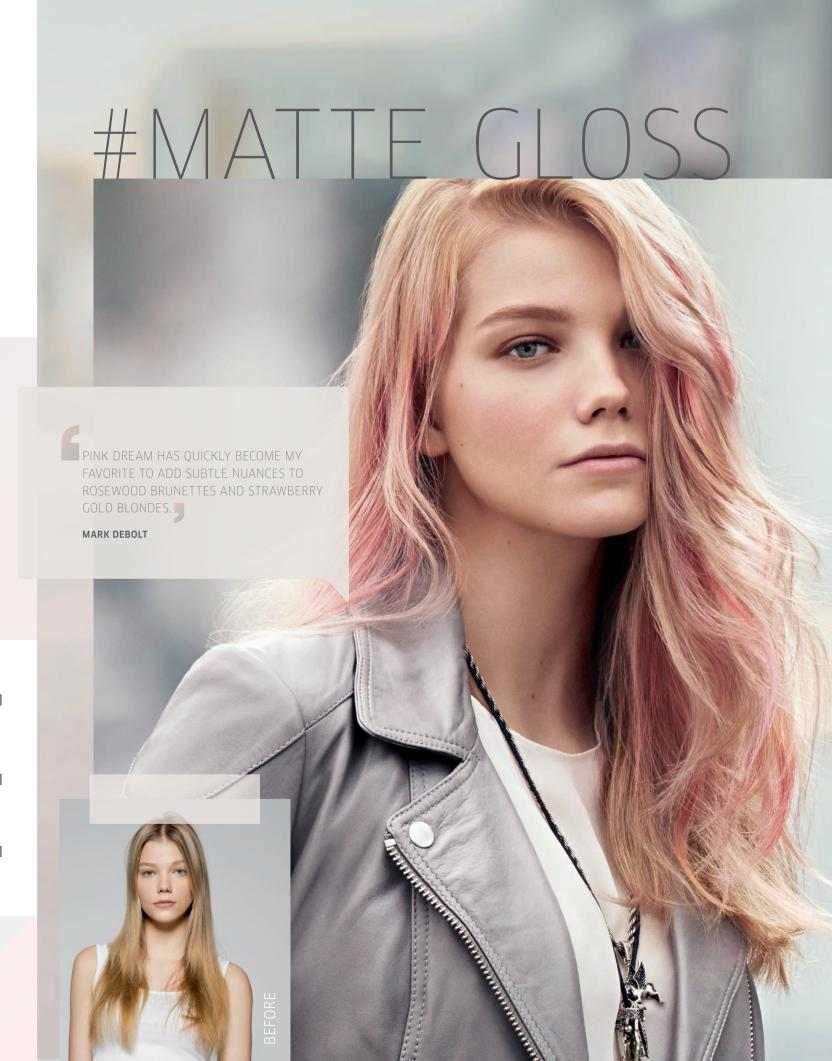
1. Pre-lighten using BLONDOR FREELIGHTS taking large V sections. Paint highlights through the top section getting stronger towards the face. Once sufficient lift has been achieved remove in the normal manner and blow dry the hair.



2. Working with instamat!c through the pre-lightened panels at the back and sides. Sponge shades **A, B** and **C** randomly to create a cloud of color through the mid-lengths. Develop for 20 min.

- A iNSTAMAT!C PINK DREAM
  + COLOR TOUCH Emulsion 1.9% [1:1]
  - B iNSTAMAT!C MUTED MAUVE + COLOR TOUCH Emulsion 1.9% [1:1]
  - **C** iNSTAMAT!C SMOKEY AMETHYST + COLOR TOUCH Emulsion 1.9% [1:1]

**Tip:** Don't leave too much space between the colors or it will look patchy.



# THE WEEKEND IS WILD!

The Matte Gloss service lets your clients rock the colors that weekends were made for.

[Fades beautifully.]

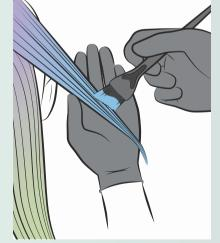
#### HOW TO





1. Take a wide V section and apply **A** to the roots and blend down 3 cm.





2. Alternate **A**, **B** and **C** on the mid-lengths and ends of the V section. Apply **A** to any remaining hair. Develop for 20 min.



# INSTRUCTIONS FOR USE

							DEVEL ODMENT	DECROWALL	501.00	DINGING AND
	AREAS OF USE	EMULSION	MIXING RATIO	INTERMIXABILITY	SPECIAL MIX	FIRST TIME APPLICATION	DEVELOPMENT TIME	REGROWTH APPLICATION	COLOR REFRESHMENT	RINSING AND AFTER CARE
COLOR TOUCH	Up to 50% gray coverage.	COLOR TOUCH Emulsion 1.9% or 4%		Only with COLOR TOUCH and Special Mix.	Add intensity of tone to any shade. Mix 1 part of COLOR TOUCH [Shade + Special Mix] + 2 parts COLOR TOUCH Emulsion.		<b>20 min</b> without heat <b>15 min</b> with heat	Apply to roots area first.	Apply to hair lengths and ends. Develop for	When development time is complete, add a little warm water, gently emulsify and rinse thoroughly.  To neutralize oxidation residues and stabilize
PLUS	Up to 70% gray coverage.	COLOR TOUCH Plus Emulsion <b>4</b> %		Only with COLOR TOUCH Plus.	N/A	Apply to pre-shampooed, towel-dried hair evenly from roots to ends.	13 mm with field	urea mat.	further <b>5 min.</b>	color. We recommend Wella Professionals Post Color Treatment.  To maintain the hair and scalp in the best possible condition, choose from either the System Professional or Wella
RELIGHTS	For enhancing and toning highlights.	COLOR TOUCH Emulsion 1.9%	1:2 [30 g Color + 60 g COLOR TOUCH Emulsion]	Only with COLOR TOUCH Relights.	N/A		Blonde shades: 5-10 min without hea Red shades: 15-20 min without he		Apply to refresh Koleston Perfect, Blondor or Magma.	<b>Professionals</b> Care ranges of cleansing and conditioning products.
SUNLIGHTS	Gentle lightening effect for a sunkissed look.	COLOR TOUCH Emulsion 4%		Only with COLOR TOUCH Sunlights.	N/A	Apply to dry hair evenly from roots to ends.	20 min without heat 15 min with heat	Apply to roots area first.	Dampen hair Massage color into hair lenghts and ends Develop for further <b>5 min</b> .	After completion of the development time, emulsify the color with a little warm water and rinse out well. Lightly shampoo with Wella Professionals Brilliance Shampoo or SP Color Save Shampoo.
INSTAMATIC	Matte Gloss for a diffused color finish.	COLOR TOUCH Emulsion 1.9% or 4%	1:1 [30 g iNSTAMAT!C + 30 g COLOR TOUCH Emulsion]	Only with iNSTAMAT!C by COLOR TOUCH.	N/A	Apply to dry hair.	<b>5-20 min</b> depending on intensity.  Without heat	N/A	N/A	neutralize oxidation residues and stabilize color, use Wella Professionals Color Post Treatment or SP Color Save Emulsion.
	WE RECOMMEND THAT AN ALLERGY TEST IS DONE 48 HOURS BEFORE COLORING.						0 20			